

## Knowledge Organiser: Year 6 Electricity

Careers connected to electricity: mechanical engineering technician, electricity distribution worker, electrical engineer, energy engineer



















1. Describe the parts of an electric circuit



2. Explore voltage and its effect on an electrical circuit



3. Apply knowledge to identify and correct problems in a circuit



4. Investigate what affects the output of a circuit



5. Build a set of traffic lights

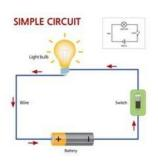


6. Apply knowledge of conductors and insulators

## **Circuit Symbols**

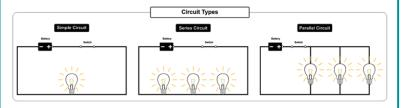


Wires are always drawn with a straight line using a ruler in scientific diagrams.



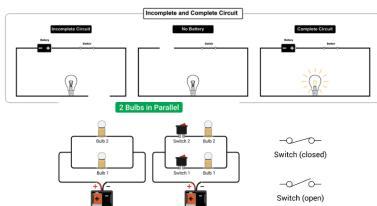
The current flows from negative to positive. There are no gaps - it is a complete circuit and the bulb lights up.

## **Different Circuits**





Adding more cells (batteries) to a circuit will make bulbs brighter, buzzers louder and motors faster.



Switches can be placed in a parallel circuit, so that 1 light can be turned on while another is off (just like in a house).



## Knowledge Organiser: Year 6 Electricity

**Before and After Test** 

















Use the picture below to draw a scientific diagram of the circuit:

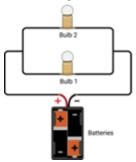


Tick the circuits that work and cross the ones that don't.

<b>®</b>	

Explain 2 ways to make the bulbs in a circuit brighter:

Add 2 switches onto the diagram so that they turn on and off separately.



Draw a line to match up the symbol with its correct name:



closed switch



buzzer



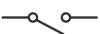
lamp/bulb



voltmeter



open switch



motor



battery/cell

ammeter















		Rocket words
circuit	a compete pa	ath which allows electric

	circuit	a compete path which allows electricity to flow
	battery	a source of energy in an electrical circuit
	electricity	a form of energy
	resistor	a component that reduces electric current flow
	variable resistor	a component which varies the amount of electric current flow
	dimmer switch	a light control which allows you to change the brightness of a light
ALE	output	the amount of something produced (e.g., brightness of a bulb)
	systematically	working in a methodical way
SIST	synchronised	operating at the same time or rate
\$	signal	an electrical impulse transmitted or received
	conductor	materials which allow electricity to flow through them easily
	insulator	materials that do not let electricity pass through them easily